

Karran Edge Series stainless steel sinks are manufactured from durable 18 gauge stainless steel that makes them tough and resilient to even the toughest daily tasks. Each Edge sink has a patented resin matrix rim that allows it to be seamlessly integrated into all laminate and solid surface countertop materials. Seamless integration is the most hygienic way to install a sink into a countertop in both residential and commercial applications.

t			
Series:	Edge 300 Series		
Material:	18 Gauge, Type 304 stainless steel		
Installation Type:	Seamless undermount		
Configuration / Style:	Prep/bar sink		
Finish:	Soft satin brushed finish		
Overall dimensions:	16" x 18"		
Bowl dimensions:	13-3/8" x 15-3/4" x 8"		
Drain size:	3-1/2"		
Min. cabinet size:	18"		
Template included:	No		
Clips included:	No		
Accessories included:	No		

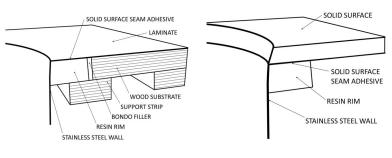
### **INSTALLATION OPTIONS**

IN SOLID SURFACE

UPC

C

IN LAMINATE



Laminate Install Guide	Solid Surface Install Guide	DXF File	Care Guide	Warranty
---------------------------	--------------------------------	----------	---------------	----------

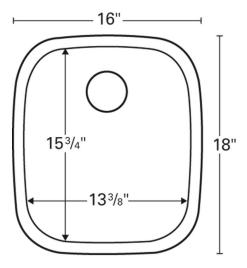
PROJECT INFORMATION
PROJECT:
CONTACT:
DATE:
NOTES:
APPROVAL:

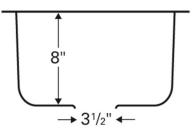
Sinks are listed with IAPMO and meet the requirements of the Uniform Plumbing Code, International Plumbing Code and the National Plumbing Code of Canada.

## Stainless steel 16" x 18" Seamless Undermount Sink

## Model: E-315







# RECOMMENDED TOOLING FOR INSTALLATION

- 10° Bevel bit [BITLAM]-Laminate installs
- 24° Bevel bit [BITSS24]-Solid surface Installs
- Seam adhesive [BRISA]
- Adhesive gun [AG]
- Non-woven flap wheel [FLAP3X2FINE]

#### OPTIONAL ACCESSORIES

- Stainless steel basket strainer [L-1]
- Stainless steel basket strainer [L-2]
- Stainless steel disposal flange [L-2DF]

We reserve the right to update product specifications without notice. Please visit karran.com for the most current specification sheets. All dimensions are accurate to 1/4". REV 05-2020